


Luton

JSNA overview 2022 Key Facts

Life Expectancy

LIFE EXPECTANCY AT BIRTH

IS THE AVERAGE NUMBER OF YEARS A PERSON CAN BE EXPECTED TO LIVE FROM THE DATE THEY ARE BORN







Mortality

OF ALL

1,789 DEATHS IN LUTON IN 2020;





16% c
WERE ATTRIBUTED TO
COVID-19





Starting well

85.7% OF CHILDREN IN LUTON

RECEIVED ONE DOSE OF THE

VACCINATION



DTAP/IPV/HIB **VACCINATION**

.7%

OF FULL TERM LIVE BIRTHS IN **LUTON HAVE**

LOW WEIGH⁻



36.8%

OF 5 YEAR **OLDS IN LUTON EXPERIENCED VISUALLY OBVIOUS**

DECAY

(Compared to national average of 23.4%)

OF CHILDREN AGED UNDER 16 IN LUTON ARE FROM

LOW INCOME

FAMILIES

(Compared to national average of 17%)

27%

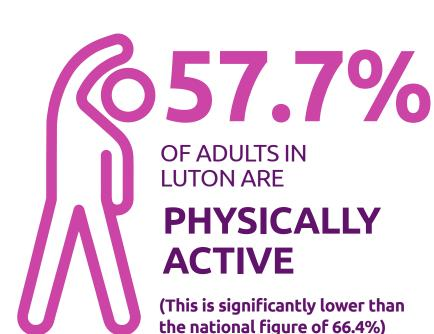
OF YEAR 6 **CHILDREN** IN LUTON ARE **CLASSIFIED AS**

OBESE



(Compared to national average of 21%)

Living well



16.8%

OF ADULTS IN LUTON
ARE ESTIMATED
TO BE CURRENT

SMOKERS

(This is significantly higher than the estimate of 13.9% in England)

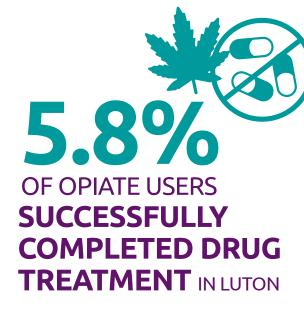
70.7%



OF ADULTS IN LUTON ARE CLASSIFIED AS

OVERWEIGHT OR OBESE

(This is significantly higher than the national figure of 62.8%)



(This is similar to the national figure of 4.7%)

9.3%

OF ADULTS IN LUTON ARE

NOT SATISFIED

WITH THEIR LIVES,



WHILST

9.5%

ARE

UNHAPPY

Ageing well



OF ADULT SOCIAL CARE USERS AGED 65 AND OVER IN LUTON HAVE AS MUCH

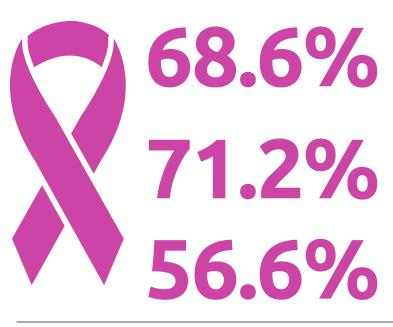
SOCIAL CONTACT

AS THEY WOULD LIKE

OF THOSE AGED
65 AND OVER IN
LUTON THAT ARE
ESTIMATED TO
HAVE
DEMENTIA

RECEIVED A TIMELY DIAGNOSIS





OF ELIGIBLE WOMEN IN LUTON RECEIVED

BREAST CANCER SCREENING

RECEIVED SCREENING FOR

CERVICAL CANCER

OF ELIGIBLE MEN AND WOMEN IN LUTON RECEIVED

BOWEL CANCER SCREENING

www.luton.gov.uk

For further explanation of all the information presented here and relevant data sources see the JSNA summary (overview of health and social care needs). All data is correct as at 5th April 2022.